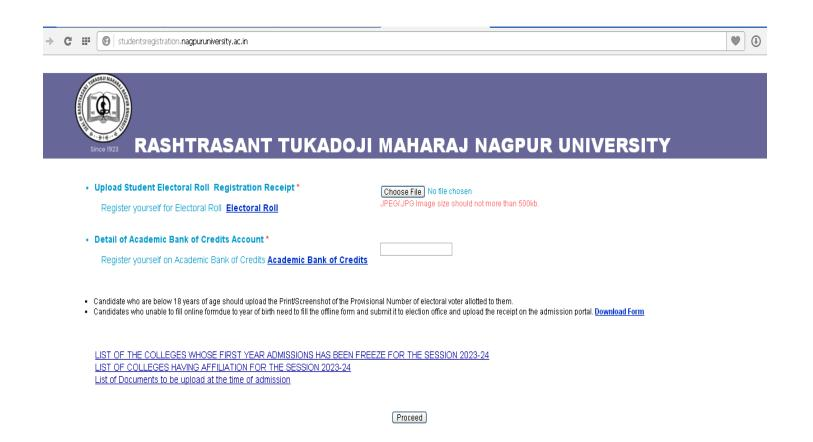
UG Admission Processes 2023-24

https://studentsregistration.nagp uruniversity.ac.in

- Upload Voter Electoral roll Receipt image (image size should not more than 500kb). If you are not registered go to the link "Electoral Roll".
- ABC ID (Academic Bank of Credits Account)



- Log in with valid mobile number and password (4 digit)
- Not registered yet go to the "Register" link...

← → C studentsregistration.nagpuruniversity.ac.in/Login_OTP_page.aspx	
---	--



Log In Mobile Number * Password * Login Cancel Forgot Password? | Register

Register with Name, Email Id, mobile number and password (4 digit)

studentsregistration.nagpuruniversity.ac.in/Registration.aspx



Registration Page

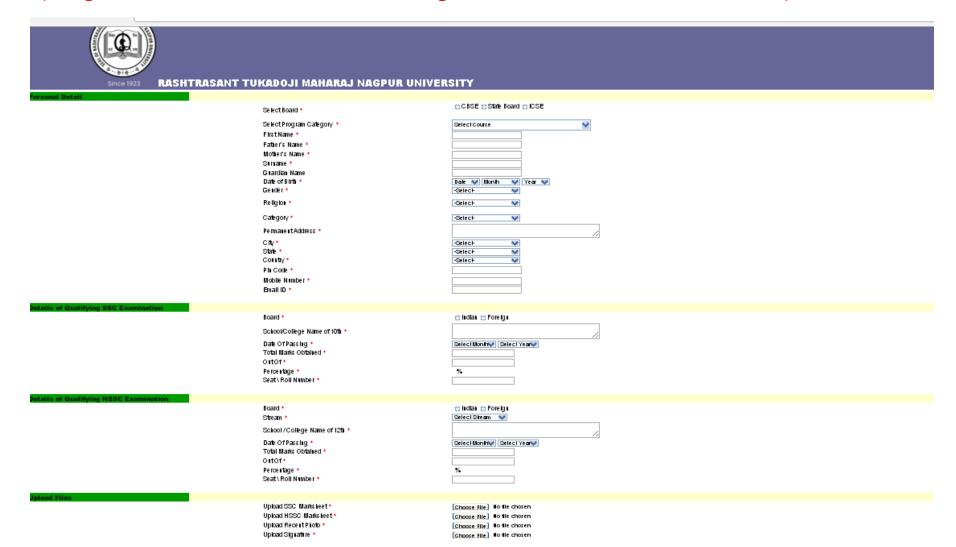
Name *		
Email ld *	il and the second	
Mobile Number *		
Password *		
	Login	Cancel

Personal Details: Name, Father's name, DOB etc

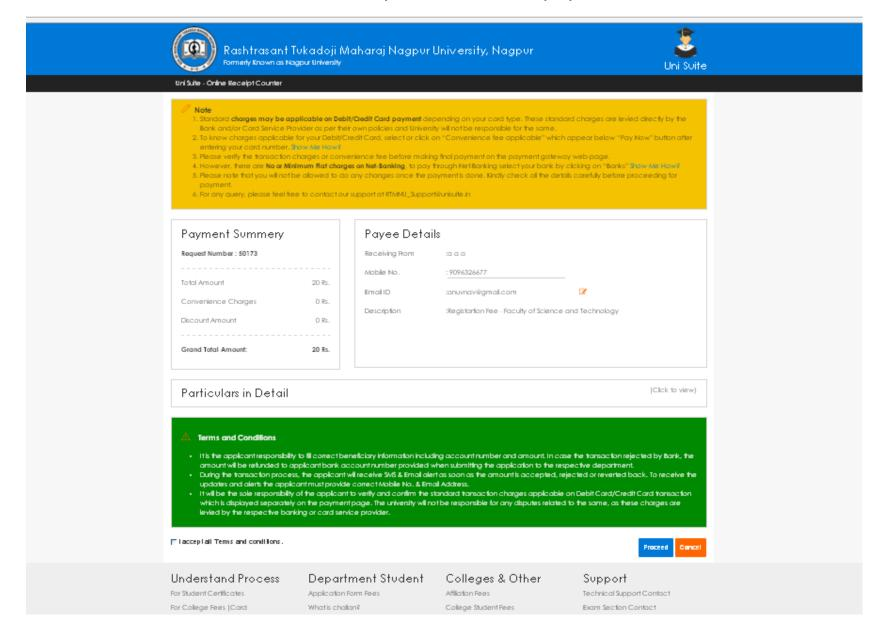
SSC and HSSC Qualifying details: marks, percentage etc

Upload file: SSC mark sheet, ,HSSC mark sheet, Signature, current Photo of student

(Image should be .JPEG/.JPG format. Image size should not more than 500kb)



- After submitting detail payment gateway page will open.
- Click on terms and condition and proceed to final payment.



- Take a print out of details submitted by you.
- Paste photo and signature manfully if not printed

